# 

CityRealty is the website for NYC real estate, providing high-quality listings and tailored agent matching for prospective apartment buyers, as well as in-depth analysis of the New York real estate market.

# About The CityRealty 100

CityRealty's semiannual report on the top 100 condominium buildings in Manhattan is the definitive "Blue Chip" index for New York's luxury residential real estate market. Several factors — including a building's sales history, prominence, and CityRealty's rating for the property — are used to determine which buildings are included in the index.

# Updates to The CityRealty 100

CityRealty evaluates The CityRealty 100 regularly. One building has been added to the index as of Q2 2016:



## 56 Leonard Street

The Pritzker Prize-winning architecture firm Herzog & de Meuron designed the skyscraper at 56 Leonard Street, which has distinctive cantilevered balconies. Each of the building's 145 apartments has private outdoor space. The Tribeca tower's amenities include an indoor/outdoor theater, a 75-foot infinity pool, and a landscaped sundeck.

https://www.cityrealty.com/nyc/tribeca/56-leonard-street/44351



# CityRealty Indices

CityRealty first launched its indices in April 2013 and now features a portfolio of dozens of market indices, offering a granular analysis of the performance of the New York real estate market. The indices track condominium prices by categories that include architects, building types, neighborhoods, and building age.

https://www.cityrealty.com/nyc/market-insight/market-data/cityrealty-indices

# Buildings in The CityRealty 100

15 Central Park West Residences at the Mandarin Oriental S5,886 (n/a) 1 Walker Tower 55,803 (25,3%) 2 32 3432 Park Avenue 55,102 (n/a) 68 One57 54,807 (-20,0%) 8 One Madison \$4,487 (n/a) 1 Superior Ink 54,334 (91,9%) 2 The Plaza 54,332 (3,4%) 8 Time Warner Center 54,289 (-11,2%) 6 Baccarat Hotel & Residences 53,948 (3,8%) 11 Trump International 53,937 (0,3%) 7 Essex House 53,682 (52,6%) 6 530 Park Avenue 33,660 (22,8%) 6 18 Gramery Park South 33,657 (14,4%) 2 15 Union Square West 33,546 (n/a) 3 135 East 79th Street 34,485 (n/a) 150 Charles Street 33,186 (21,8%) 64 The Greenwich Lane 33,042 (n/a) 147 737 Park Avenue 52,956 (-6,7%) 3 The Park Imperial 52,994 (9,7%) 2 299 West 12th Street 52,884 (-8,6%) 2 299 West 12th Street 52,797 (-25,2%) 2 The Chatham 52,794 (-2,1%) 50 Dark Tower 54 (14,4%) 55 (-6,7%) 3 The Park Imperial 52,940 (9,7%) 52 The Chatham 52,795 (10,6%) 3 The Chatham 52,796 (-2,1%) 54 (-1,4%) 55 (-2,2%) 56 (-6,1%) 57 (-1,4%) 58 (-2,2%) 59 (-1,4%) 50 (-2,2%) 50 (-1,4%) 50 (-2,2%) 50 (-2,4%) 50 (-2	BUILDING	12-MONTH PRICE/FT AVG	SALES / PAST 12 MONTHS
Walker Tower         \$5,803 (25.3%)         2           432 Park Avenue         \$5,102 (n/a)         68           One 57         \$4,807 (-20.0%)         8           One Madison         \$4,487 (n/a)         1           Superior Ink         \$4,334 (91.9%)         2           The Plaza         \$4,332 (3.4%)         8           Time Warner Center         \$4,289 (-11.2%)         6           Baccarat Hotel & Residences         \$3,948 (3.8%)         11           Trump International         \$3,937 (0.3%)         7           Essex House         \$3,682 (52.6%)         6           530 Park Avenue         \$3,660 (22.8%)         6           530 Park Avenue         \$3,660 (22.8%)         6           18 Gramercy Park South         \$3,657 (14.4%)         2           15 Union Square West         \$3,345 (n/a)         3           15 Union Square West         \$3,345 (n/a)         1           10 Charles Street         \$3,435 (n/a)         1           15 Union Square West         \$3,345 (n/a)         1           15 Union Square West         \$3,386 (21.8%)         64           15 Union Square West         \$3,382 (19.0%)         6           15 Union Square West         \$3,286 (6.7%)<	15 Central Park West	\$6,735 (17.6%)	6
432 Park Avenue         \$5,102 (n/a)         68           One57         \$4,807 (-20.0%)         8           One Madison         \$4,487 (n/a)         1           Superior Ink         \$4,334 (91.9%)         2           The Plaza         \$4,332 (3.4%)         8           Time Warner Center         \$4,289 (+11.2%)         6           Baccarat Hotel & Residences         \$3,948 (3.8%)         11           Trump International         \$3,937 (0.3%)         7           Essex House         \$3,660 (22.8%)         6           530 Park Avenue         \$3,660 (22.8%)         6           18 Gramercy Park South         \$3,682 (52.6%)         6           15 Union Square West         \$3,382 (19.0%)         1           15 Union Square	Residences at the Mandarin Oriental	\$5,886 (n/a)	1
One Madison         \$4,487 (n/a)         1           Superior Ink         \$4,334 (91,9%)         2           The Plaza         \$4,332 (3,4%)         8           Time Warner Center         \$4,332 (3,4%)         8           Time Warner Center         \$4,289 (-11,2%)         6           Baccarat Hotel & Residences         \$3,948 (3,8%)         11           Trump International         \$3,937 (0,3%)         7           Essex House         \$3,682 (52,6%)         6           530 Park Avenue         \$3,660 (22,8%)         6           18 Gramercy Park South         \$3,657 (14,4%)         2           15 Union Square West         \$3,435 (n/a)         1           16 Geenwich Lane         \$3,432 (n/a)         1           17 Union Square West         \$2,946 (n/a)         2           279 Central Park West	Walker Tower	\$5,803 (25.3%)	2
One Madison         \$4,807 (-20.0%)         8           One Madison         \$4,487 (n/a)         1           Superior Ink         \$4,3334 (91.9%)         2           The Plaza         \$4,332 (3.4%)         8           Time Warner Center         \$4,289 (-11.2%)         6           Baccarat Hotel & Residences         \$3,948 (3.8%)         11           Trump International         \$3,937 (0.3%)         7           Essex House         \$3,682 (52.6%)         6           530 Park Avenue         \$3,660 (22.8%)         6           18 Gramercy Park South         \$3,657 (14.4%)         2           15 Union Square West         \$3,546 (n/a)         3           135 East 79th Street         \$3,435 (n/a)         1           One Beacon Court         \$3,382 (-19.0%)         5           40 Bond         \$3,220 (n/a)         2           150 Charles Street         \$3,186 (21.8%)         64           The Greenwich Lane         \$3,042 (n/a)         147           737 Park Avenue         \$2,955 (-6.7%)         3           The Greenwich Lane         \$3,042 (n/a)         147           279 Central Park West         \$2,884 (-8.6%)         2           299 West 12th Street         \$2,886 (-6	432 Park Avenue	\$5,102 (n/a)	68
One Madison         \$4,487 (n/a)         1           Superior Ink         \$4,334 (91,9%)         2           The Plaza         \$4,332 (3.4%)         8           Time Warner Center         \$4,289 (-11,2%)         6           Baccarat Hotel & Residences         \$3,948 (3.8%)         11           Trump International         \$3,937 (0.3%)         7           Essex House         \$3,662 (52.6%)         6           530 Park Avenue         \$3,660 (22.8%)         6           18 Gramercy Park South         \$3,657 (14.4%)         2           15 Union Square West         \$3,5546 (n/a)         3           135 East 79th Street         \$3,435 (n/a)         1           One Beacon Court         \$3,382 (-19.0%)         5           40 Bond         \$3,220 (n/a)         2           150 Charles Street         \$3,186 (21.8%)         64           The Greenwich Lane         \$3,042 (n/a)         147           737 Park Avenue         \$2,956 (-6.7%)         3           The Park Imperial         \$2,994 (9.7%)         2           279 Central Park West         \$2,858 (12.6%)         8           Devonshire House         \$2,858 (12.6%)         8           Devonshire House         \$2,858 (12.6	One57	\$4,807 (-20.0%)	8
Superior Ink         \$4,334 (91.9%)         2           The Plaza         \$4,332 (3.4%)         8           Time Warner Center         \$4,289 (-11.2%)         6           Baccarat Hotel & Residences         \$3,948 (3.8%)         11           Trump International         \$3,937 (0.3%)         7           Essex House         \$3,660 (22.8%)         6           530 Park Avenue         \$3,660 (22.8%)         6           18 Gramercy Park South         \$3,657 (14.4%)         2           15 Union Square West         \$3,464 (n/a)         3           135 East 79th Street         \$3,435 (n/a)         1           One Beacon Court         \$3,382 (-19.0%)         5           40 Bond         \$3,220 (n/a)         2           150 Charles Street         \$3,186 (21.8%)         64           The Greenwich Lane         \$3,042 (n/a)         147           737 Park Avenue         \$2,956 (-6.7%)         3           The Park Imperial         \$2,9940 (9.7%)         2           279 Central Park West         \$2,888 (-8.6%)         2           299 West 12th Street         \$2,885 (12.6%)         8           Devonshire House         \$2,885 (12.6%)         8           Devonshire House         \$	One Madison	\$4,487 (n/a)	1
The Plaza \$4,332 (3.4%) 8 Time Warner Center \$4,289 (-11.2%) 6 Baccarat Hotel & Residences \$3,948 (3.8%) 11 Trump International \$3,937 (0.3%) 7 Essex House \$3,662 (52.6%) 6 530 Park Avenue \$3,660 (22.8%) 6 18 Gramercy Park South \$3,657 (14.4%) 2 15 Union Square West \$3,546 (n/a) 3 135 East 79th Street \$3,435 (n/a) 1 One Beacon Court \$3,382 (-19.0%) 5 40 Bond \$3,220 (n/a) 2 150 Charles Street \$3,435 (n/a) 147 737 Park Avenue \$3,042 (n/a) 147 737 Park Avenue \$3,042 (n/a) 147 737 Park Avenue \$2,956 (-6.7%) 3 The Park Imperial \$2,940 (9.7%) 2 299 West 12th Street \$2,858 (12.6%) 8 Devonshire House \$2,802 (36.1%) 6 40 Mercer Street \$2,797 (-25.2%) 2 The Chatham \$2,794 (2.1%) 5 Park Millennium \$2,736 (2.3%) 4 30 East 85th Street \$2,797 (-25.2%) 1 The Mayfair \$2,736 (11.4%) 5 500 Park Tower \$2,728 (n/a) 1 The Mayfair \$2,678 (-10.5%) 3 Sel Leonard Street \$2,657 (n/a) 72 Sky Lofts at 145 Hudson \$2,622 (n0.7%) 4 10 Madison Square West \$2,656 (n/a) 3 One Lincoln Square West \$2,657 (n/a) 13 Lurrente \$2,259 (10.6%) 3 Centurion \$2,622 (-10.7%) 4 10 Madison Square West \$2,656 (n/a) 13 Lurrente \$2,239 (n/a) 1 10 Madison Square West \$2,661 (n/a) 89 Olympic Tower \$2,259 (11.4%) 6 166 Perry Street \$2,239 (n/a) 1 10 Madison Square West \$2,661 (n/a) 89 Olympic Tower \$2,259 (11.4%) 6 166 Perry Street \$2,239 (n/a) 1 10 Madison Square West \$2,661 (n/a) 89 Olympic Tower \$2,259 (11.4%) 6 166 Perry Street \$2,239 (n/a) 1 10 Madison Square \$2,465 (-8.9%) 6 Caledonia \$2,465 (-8.9%) 6 Caledonia \$2,465 (-8.9%) 6 Caledonia \$2,465 (-8.9%) 6 Caledonia \$2,2465 (-8.9%) 6 Caledonia \$2,2370 (-1.3%) 1 10 Madison Square \$2,246 (n/a) 1 10 Madison Square \$2,266 (n/a) 1	Superior Ink		2
Time Warner Center         \$4,289 (-11.2%)         6           Baccarat Hotel & Residences         \$3,948 (3.8%)         11           Trump International         \$3,937 (0.3%)         7           Essex House         \$3,682 (52.6%)         6           530 Park Avenue         \$3,660 (22.8%)         6           18 Gramercy Park South         \$3,660 (22.8%)         6           15 Union Square West         \$3,546 (n/a)         3           15 Union Square West         \$3,345 (n/a)         1           One Beacon Court         \$3,382 (-19.0%)         5           40 Bond         \$3,220 (n/a)         2           150 Charles Street         \$3,186 (21.8%)         64           The Greenwich Lane         \$3,042 (n/a)         147           737 Park Avenue         \$2,956 (-6.7%)         3           The Park Imperial         \$2,9956 (-6.7%)         3           279 Central Park West         \$2,884 (-8.6%)         2           299 West 12th Street         \$2,884 (-8.6%)         2           299 West 12th Street         \$2,858 (12.6%)         8           Devonshire House         \$2,802 (36.1%)         6           40 Mercer Street         \$2,797 (-25.2%)         2           The Chatham	The Plaza		8
Baccarat Hotel & Residences         \$3,948 (3.8%)         11           Trump International         \$3,937 (0.3%)         7           Essex House         \$3,682 (\$2.6%)         6           530 Park Avenue         \$3,660 (22.8%)         6           18 Gramercy Park South         \$3,657 (14.4%)         2           15 Union Square West         \$3,546 (n/a)         3           135 East 79th Street         \$3,382 (-19.0%)         5           40 Bond         \$3,220 (n/a)         2           150 Charles Street         \$3,186 (21.8%)         64           The Greenwich Lane         \$3,042 (n/a)         147           737 Park Avenue         \$2,956 (-6.7%)         3           The Park Imperial         \$2,940 (9.7%)         2           279 Central Park West         \$2,884 (-8.6%)         2           299 West 12th Street         \$2,882 (36.1%)         6           Devonshire House         \$2,802 (36.1%)         6           40 Mercer Street         \$2,797 (-25.2%)         2           The Chatham         \$2,797 (-25.2%)         2           Trump Park Avenue         \$2,797 (-25.2%)         2           Park Millennium         \$2,736 (11.4%)         5           500 Park Tower	Time Warner Center		6
Trump International         \$3,937 (0.3%)         7           Essex House         \$3,682 (52.6%)         6           530 Park Avenue         \$3,660 (22.8%)         6           18 Gramercy Park South         \$3,657 (14.4%)         2           15 Union Square West         \$3,546 (n/a)         3           135 East 79th Street         \$3,435 (n/a)         1           One Beacon Court         \$3,382 (-19.0%)         5           40 Bond         \$3,220 (n/a)         2           150 Charles Street         \$3,186 (21.8%)         64           The Greenwich Lane         \$3,042 (n/a)         147           737 Park Avenue         \$2,956 (-6.7%)         3           The Park Imperial         \$2,940 (9.7%)         2           279 Central Park West         \$2,884 (-8.6%)         2           299 West 12th Street         \$2,858 (12.6%)         8           Devonshire House         \$2,858 (12.6%)         8           Devonshire House         \$2,858 (12.6%)         8           Devonshire House         \$2,802 (36.1%)         6           40 Mercer Street         \$2,797 (-25.2%)         2           Trump Park Avenue         \$2,797 (-25.2%)         2           Park Millennium         \$2			
Essex House         \$3,682 (52.6%)         6           530 Park Avenue         \$3,660 (22.8%)         6           18 Gramercy Park South         \$3,657 (14.4%)         2           15 Union Square West         \$3,546 (n/a)         3           135 East 79th Street         \$3,435 (n/a)         1           One Beacon Court         \$3,382 (-19.0%)         5           40 Bond         \$3,220 (n/a)         2           150 Charles Street         \$3,186 (21.8%)         64           The Greenwich Lane         \$3,042 (n/a)         147           737 Park Avenue         \$2,956 (-6.7%)         3           The Park Imperial         \$2,940 (9.7%)         2           279 Central Park West         \$2,884 (-8.6%)         2           299 West 12th Street         \$2,882 (12.6%)         8           Devonshire House         \$2,802 (36.1%)         6           40 Mercer Street         \$2,797 (-25.2%)         2           The Chatham         \$2,797 (-25.2%)         2           Trump Park Avenue         \$2,797 (-25.2%)         2           Park Millennium         \$2,736 (23%)         4           30 East 85th Street         \$2,794 (-2.1%)         5           50 Park Tower         \$2,736 (11	Trump International		7
530 Park Avenue         \$3,660 (22.8%)         6           18 Gramercy Park South         \$3,657 (14.4%)         2           15 Union Square West         \$3,546 (n/a)         3           133 East 79th Street         \$3,435 (n/a)         1           One Beacon Court         \$3,382 (-19.0%)         5           40 Bond         \$3,220 (n/a)         2           150 Charles Street         \$3,186 (21.8%)         64           The Greenwich Lane         \$3,042 (n/a)         147           33 Park Avenue         \$2,956 (-6.7%)         3           The Park Imperial         \$2,940 (9.7%)         2           279 Central Park West         \$2,884 (-8.6%)         2           299 West 12th Street         \$2,858 (12.6%)         8           Devonshire House         \$2,2858 (12.6%)         8           Devonshire House         \$2,2802 (36.1%)         6           40 Mercer Street         \$2,2797 (-25.2%)         2           The Chatham         \$2,797 (-25.2%)         2           The Chatham         \$2,797 (-25.2%)         2           Trump Park Avenue         \$2,2794 (-2.1%)         5           Park Millennium         \$2,2795 (10.6%)         3           Trump Park Avenue         \$2,			6
18 Gramercy Park South       \$3,657 (14.4%)       2         15 Union Square West       \$3,546 (n/a)       3         135 East 79th Street       \$3,435 (n/a)       1         One Beacon Court       \$3,382 (-19.0%)       5         40 Bond       \$3,220 (n/a)       2         150 Charles Street       \$3,186 (21.8%)       64         The Greenwich Lane       \$3,042 (n/a)       147         737 Park Avenue       \$2,956 (-6.7%)       3         The Park Imperial       \$2,2940 (9.7%)       2         279 Central Park West       \$2,884 (-8.6%)       2         299 West 12th Street       \$2,888 (12.6%)       8         Devonshire House       \$2,802 (36.1%)       6         40 Mercer Street       \$2,797 (-25.2%)       2         The Chatham       \$2,795 (10.6%)       3         Trump Park Avenue       \$2,795 (10.6%)       3         Fark Millennium       \$2,795 (10.6%)       3         Trump Park Avenue       \$2,2794 (-2.1%)       5         Park Millennium       \$2,797 (-25.2%)       2         The Chatham       \$2,797 (-25.2%)       3         Trump Park Avenue       \$2,2794 (-2.1%)       5         Park Millennium       \$2,736 (11.4%)			
15 Union Square West       \$3,546 (n/a)       3         135 East 79th Street       \$3,435 (n/a)       1         One Beacon Court       \$3,382 (-19.0%)       5         40 Bond       \$3,220 (n/a)       2         150 Charles Street       \$3,186 (21.8%)       64         The Greenwich Lane       \$3,042 (n/a)       147         737 Park Avenue       \$2,956 (-6.7%)       3         The Park Imperial       \$2,940 (9.7%)       2         279 Central Park West       \$2,884 (-8.6%)       2         299 West 12th Street       \$2,858 (12.6%)       8         Devonshire House       \$2,858 (12.6%)       8         Devonshire House       \$2,802 (36.1%)       6         40 Mercer Street       \$2,797 (-25.2%)       2         The Chatham       \$2,779 (-25.2%)       2         Trump Park Avenue       \$2,2794 (-2.1%)       5         Park Millennium       \$2,736 (2.3%)       4         30 East 85th Street       \$2,736 (11.4%)       5         500 Park Tower       \$2,2736 (11.4%)       5         500 Park Tower       \$2,2736 (11.4%)       5         55 Leonard Street       \$2,657 (n/a)       72         Sky Lofts at 145 Hudson       \$2,623 (n/a			2
135 East 79th Street         \$3,435 (n/a)         1           One Beacon Court         \$3,382 (-19.0%)         5           40 Bond         \$3,220 (n/a)         2           150 Charles Street         \$3,186 (21.8%)         64           The Greenwich Lane         \$3,042 (n/a)         147           737 Park Avenue         \$2,956 (-6.7%)         3           The Park Imperial         \$2,940 (9.7%)         2           279 Central Park West         \$2,884 (-8.6%)         2           299 West 12th Street         \$2,858 (12.6%)         8           Devonshire House         \$2,858 (12.6%)         8           Devonshire House         \$2,802 (36.1%)         6           40 Mercer Street         \$2,7797 (-25.2%)         2           The Chatham         \$2,2795 (10.6%)         3           Trump Park Avenue         \$2,2794 (-2.1%)         5           Park Millennium         \$2,736 (2.3%)         4           30 East 85th Street         \$2,736 (11.4%)         5           500 Park Tower         \$2,2736 (11.4%)         5           500 Park Tower         \$2,2736 (11.4%)         5           50 Leonard Street         \$2,657 (n/a)         72           Sky Lofts at 145 Hudson         \$2			3
One Beacon Court         \$3,382 (-19.0%)         5           40 Bond         \$3,220 (n/a)         2           150 Charles Street         \$3,186 (21.8%)         64           The Greenwich Lane         \$3,042 (n/a)         147           737 Park Avenue         \$2,956 (-6.7%)         3           The Park Imperial         \$2,940 (9.7%)         2           279 Central Park West         \$2,884 (-8.6%)         2           299 West 12th Street         \$2,888 (12.6%)         8           Devonshire House         \$2,802 (36.1%)         6           40 Mercer Street         \$2,797 (-25.2%)         2           The Chatham         \$2,795 (10.6%)         3           Trump Park Avenue         \$2,795 (10.6%)         3           Trump Park Avenue         \$2,794 (-2.1%)         5           Park Millennium         \$2,736 (11.4%)         5           30 East 85th Street         \$2,736 (11.4%)         5           500 Park Tower         \$2,728 (n/a)         1           The Mayfair         \$2,678 (-10.5%)         3           56 Leonard Street         \$2,678 (-10.5%)         3           57 Sty Lofts at 145 Hudson         \$2,623 (n/a)         1           Centurion         \$2,622 (-10.7%)			1
40 Bond       \$3,220 (n/a)       2         150 Charles Street       \$3,186 (21.8%)       64         The Greenwich Lane       \$3,042 (n/a)       147         737 Park Avenue       \$2,956 (-6.7%)       3         The Park Imperial       \$2,940 (9.7%)       2         279 Central Park West       \$2,884 (-8.6%)       2         299 West 12th Street       \$2,858 (12.6%)       8         Devonshire House       \$2,802 (36.1%)       6         40 Mercer Street       \$2,797 (-25.2%)       2         The Chatham       \$2,795 (10.6%)       3         Trump Park Avenue       \$2,795 (10.6%)       3         Fark Millennium       \$2,736 (2.3%)       4         30 East 85th Street       \$2,736 (11.4%)       5         500 Park Tower       \$2,736 (11.4%)       5         500 Park Tower       \$2,278 (n/a)       1         The Mayfair       \$2,678 (-10.5%)       3         56 Leonard Street       \$2,678 (-10.5%)       3         57 Sky Lofts at 145 Hudson       \$2,623 (n/a)       1         Centurion       \$2,622 (-10.7%)       4         10 Madison Square West       \$2,616 (n/a)       89         Olympic Tower       \$2,591 (11.4%)       <			
150 Charles Street       \$3,186 (21.8%)       64         The Greenwich Lane       \$3,042 (n/a)       147         737 Park Avenue       \$2,956 (-6.7%)       3         The Park Imperial       \$2,940 (9.7%)       2         279 Central Park West       \$2,884 (-8.6%)       2         299 West 12th Street       \$2,858 (12.6%)       8         Devonshire House       \$2,802 (36.1%)       6         40 Mercer Street       \$2,797 (-25.2%)       2         The Chatham       \$2,795 (10.6%)       3         Trump Park Avenue       \$2,794 (-2.1%)       5         Park Millennium       \$2,736 (2.3%)       4         30 East 85th Street       \$2,736 (11.4%)       5         500 Park Tower       \$2,728 (n/a)       1         The Mayfair       \$2,678 (-10.5%)       3         56 Leonard Street       \$2,657 (n/a)       72         Sky Lofts at 145 Hudson       \$2,623 (n/a)       1         Centurion       \$2,622 (-10.7%)       4         10 Madison Square West       \$2,616 (n/a)       89         Olympic Tower       \$2,591 (11.4%)       6         166 Perry Street       \$2,539 (n/a)       3         One Lincoln Square       \$2,465 (-8.9%)			
The Greenwich Lane         \$3,042 (n/a)         147           737 Park Avenue         \$2,956 (-6.7%)         3           The Park Imperial         \$2,940 (9.7%)         2           279 Central Park West         \$2,884 (-8.6%)         2           299 West 12th Street         \$2,888 (12.6%)         8           Devonshire House         \$2,802 (36.1%)         6           40 Mercer Street         \$2,797 (-25.2%)         2           The Chatham         \$2,795 (10.6%)         3           Trump Park Avenue         \$2,794 (-2.1%)         5           Park Millennium         \$2,736 (2.3%)         4           30 East 85th Street         \$2,736 (11.4%)         5           500 Park Tower         \$2,2728 (n/a)         1           The Mayfair         \$2,678 (-10.5%)         3           56 Leonard Street         \$2,657 (n/a)         72           Sky Lofts at 145 Hudson         \$2,623 (n/a)         1           Centurion         \$2,622 (-10.7%)         4           10 Madison Square West         \$2,616 (n/a)         89           Olympic Tower         \$2,591 (11.4%)         6           166 Perry Street         \$2,539 (n/a)         3           One Lincoln Square         \$2,465 (-8.			64
737 Park Avenue         \$2,956 (-6.7%)         3           The Park Imperial         \$2,940 (9.7%)         2           279 Central Park West         \$2,884 (-8.6%)         2           299 West 12th Street         \$2,888 (12.6%)         8           Devonshire House         \$2,802 (36.1%)         6           40 Mercer Street         \$2,797 (-25.2%)         2           The Chatham         \$2,795 (10.6%)         3           Trump Park Avenue         \$2,794 (-2.1%)         5           Park Millennium         \$2,736 (2.3%)         4           30 East 85th Street         \$2,736 (11.4%)         5           500 Park Tower         \$2,728 (n/a)         1           The Mayfair         \$2,6278 (-10.5%)         3           56 Leonard Street         \$2,657 (n/a)         72           Sky Lofts at 145 Hudson         \$2,623 (n/a)         1           Centurion         \$2,622 (-10.7%)         4           10 Madison Square West         \$2,616 (n/a)         89           Olympic Tower         \$2,251 (11.4%)         6           166 Perry Street         \$2,259 (n/a)         3           One Lincoln Square         \$2,465 (-8.9%)         6           Caledonia         \$2,465 (-8.9%)			
The Park Imperial         \$2,940 (9.7%)         2           279 Central Park West         \$2,884 (-8.6%)         2           299 West 12th Street         \$2,858 (12.6%)         8           Devonshire House         \$2,802 (36.1%)         6           40 Mercer Street         \$2,797 (-25.2%)         2           The Chatham         \$2,795 (10.6%)         3           Trump Park Avenue         \$2,794 (-2.1%)         5           Park Millennium         \$2,736 (2.3%)         4           30 East 85th Street         \$2,736 (11.4%)         5           500 Park Tower         \$2,728 (n/a)         1           The Mayfair         \$2,678 (-10.5%)         3           56 Leonard Street         \$2,657 (n/a)         72           Sky Lofts at 145 Hudson         \$2,623 (n/a)         1           Centurion         \$2,622 (-10.7%)         4           10 Madison Square West         \$2,616 (n/a)         89           Olympic Tower         \$2,591 (11.4%)         6           166 Perry Street         \$2,539 (n/a)         3           One Lincoln Square         \$2,465 (-8.9%)         6           Caledonia         \$2,465 (-8.9%)         6           Caledonia         \$2,463 (-5.8%)			
279 Central Park West         \$2,884 (-8.6%)         2           299 West 12th Street         \$2,858 (12.6%)         8           Devonshire House         \$2,802 (36.1%)         6           40 Mercer Street         \$2,797 (-25.2%)         2           The Chatham         \$2,795 (10.6%)         3           Trump Park Avenue         \$2,794 (-2.1%)         5           Park Millennium         \$2,736 (2.3%)         4           30 East 85th Street         \$2,736 (11.4%)         5           500 Park Tower         \$2,728 (n/a)         1           The Mayfair         \$2,678 (-10.5%)         3           56 Leonard Street         \$2,657 (n/a)         72           Sky Lofts at 145 Hudson         \$2,623 (n/a)         1           Centurion         \$2,623 (n/a)         1           Centurion         \$2,622 (-10.7%)         4           10 Madison Square West         \$2,616 (n/a)         89           Olympic Tower         \$2,591 (11.4%)         6           166 Perry Street         \$2,539 (n/a)         3           One Lincoln Square         \$2,465 (-8.9%)         6           Caledonia         \$2,465 (-8.9%)         6           Caledonia         \$2,466 (n/a)         1			
299 West 12th Street         \$2,858 (12.6%)         8           Devonshire House         \$2,802 (36.1%)         6           40 Mercer Street         \$2,797 (-25.2%)         2           The Chatham         \$2,795 (10.6%)         3           Trump Park Avenue         \$2,794 (-2.1%)         5           Park Millennium         \$2,736 (2.3%)         4           30 East 85th Street         \$2,736 (11.4%)         5           500 Park Tower         \$2,728 (n/a)         1           The Mayfair         \$2,678 (-10.5%)         3           56 Leonard Street         \$2,657 (n/a)         72           Sky Lofts at 145 Hudson         \$2,623 (n/a)         1           Centurion         \$2,623 (n/a)         1           10 Madison Square West         \$2,616 (n/a)         89           Olympic Tower         \$2,591 (11.4%)         6           166 Perry Street         \$2,539 (n/a)         3           One Lincoln Square         \$2,465 (-8.9%)         6           Caledonia         \$2,463 (-5.8%)         13           Laureate         \$2,460 (n/a)         4           One Jackson Square         \$2,416 (n/a)         1           50 United Nations Plaza         \$2,389 (-5.2%) <t< td=""><td></td><td></td><td></td></t<>			
Devonshire House         \$2,802 (36.1%)         6           40 Mercer Street         \$2,797 (-25.2%)         2           The Chatham         \$2,795 (10.6%)         3           Trump Park Avenue         \$2,794 (-2.1%)         5           Park Millennium         \$2,736 (2.3%)         4           30 East 85th Street         \$2,736 (11.4%)         5           500 Park Tower         \$2,728 (n/a)         1           The Mayfair         \$2,678 (-10.5%)         3           56 Leonard Street         \$2,678 (-10.5%)         3           56 Leonard Street         \$2,623 (n/a)         1           Centurion         \$2,623 (n/a)         1           Centurion         \$2,622 (-10.7%)         4           10 Madison Square West         \$2,616 (n/a)         89           Olympic Tower         \$2,591 (11.4%)         6           166 Perry Street         \$2,591 (11.4%)         6           166 Perry Street         \$2,591 (11.4%)         6           Caledonia         \$2,465 (-8.9%)         6           Caledonia         \$2,463 (-5.8%)         13           Laureate         \$2,463 (-5.8%)         13           Laureate         \$2,460 (n/a)         4			
40 Mercer Street       \$2,797 (-25.2%)       2         The Chatham       \$2,795 (10.6%)       3         Trump Park Avenue       \$2,794 (-2.1%)       5         Park Millennium       \$2,736 (2.3%)       4         30 East 85th Street       \$2,736 (11.4%)       5         500 Park Tower       \$2,728 (n/a)       1         The Mayfair       \$2,678 (-10.5%)       3         56 Leonard Street       \$2,657 (n/a)       72         Sky Lofts at 145 Hudson       \$2,623 (n/a)       1         Centurion       \$2,622 (-10.7%)       4         10 Madison Square West       \$2,616 (n/a)       89         Olympic Tower       \$2,591 (11.4%)       6         166 Perry Street       \$2,591 (11.4%)       6         166 Perry Street       \$2,591 (11.4%)       6         Caledonia       \$2,465 (-8.9%)       6         Caledonia       \$2,465 (-8.9%)       6         Caledonia       \$2,463 (-5.8%)       13         Laureate       \$2,463 (-5.8%)       13         Laureate       \$2,460 (n/a)       4         One Jackson Square       \$2,416 (n/a)       1         50 United Nations Plaza       \$2,389 (-5.2%)       15			
The Chatham         \$2,795 (10.6%)         3           Trump Park Avenue         \$2,794 (-2.1%)         5           Park Millennium         \$2,736 (2.3%)         4           30 East 85th Street         \$2,736 (11.4%)         5           500 Park Tower         \$2,728 (n/a)         1           The Mayfair         \$2,678 (-10.5%)         3           56 Leonard Street         \$2,678 (-10.5%)         3           56 Leonard Street         \$2,667 (n/a)         72           Sky Lofts at 145 Hudson         \$2,623 (n/a)         1           Centurion         \$2,623 (n/a)         1           Centurion         \$2,622 (-10.7%)         4           10 Madison Square West         \$2,616 (n/a)         89           Olympic Tower         \$2,591 (11.4%)         6           166 Perry Street         \$2,591 (11.4%)         6           166 Perry Street         \$2,539 (n/a)         3           One Lincoln Square         \$2,465 (-8.9%)         6           Caledonia         \$2,463 (-5.8%)         13           Laureate         \$2,463 (-5.8%)         13           Laureate         \$2,460 (n/a)         4           One Jackson Square         \$2,416 (n/a)         1			
Trump Park Avenue         \$2,794 (-2.1%)         5           Park Millennium         \$2,736 (2.3%)         4           30 East 85th Street         \$2,736 (11.4%)         5           500 Park Tower         \$2,728 (n/a)         1           The Mayfair         \$2,678 (-10.5%)         3           56 Leonard Street         \$2,657 (n/a)         72           Sky Lofts at 145 Hudson         \$2,623 (n/a)         1           Centurion         \$2,622 (-10.7%)         4           10 Madison Square West         \$2,616 (n/a)         89           Olympic Tower         \$2,591 (11.4%)         6           166 Perry Street         \$2,539 (n/a)         3           One Lincoln Square         \$2,465 (-8.9%)         6           Caledonia         \$2,463 (-5.8%)         13           Laureate         \$2,463 (-5.8%)         13           Laureate         \$2,460 (n/a)         4           One Jackson Square         \$2,416 (n/a)         1           50 United Nations Plaza         \$2,389 (-5.2%)         15           The Lucida         \$2,370 (-1.3%)         2           Trump Tower         \$2,345 (-12.7%)         9           The Grand Millennium         \$2,268 (n/a)         1			
Park Millennium         \$2,736 (2.3%)         4           30 East 85th Street         \$2,736 (11.4%)         5           500 Park Tower         \$2,728 (n/a)         1           The Mayfair         \$2,678 (-10.5%)         3           56 Leonard Street         \$2,657 (n/a)         72           Sky Lofts at 145 Hudson         \$2,623 (n/a)         1           Centurion         \$2,622 (-10.7%)         4           10 Madison Square West         \$2,616 (n/a)         89           Olympic Tower         \$2,591 (11.4%)         6           166 Perry Street         \$2,591 (11.4%)         6           166 Perry Street         \$2,591 (n/a)         3           One Lincoln Square         \$2,465 (-8.9%)         6           Caledonia         \$2,463 (-5.8%)         13           Laureate         \$2,463 (-5.8%)         13           Laureate         \$2,460 (n/a)         4           One Jackson Square         \$2,416 (n/a)         1           50 United Nations Plaza         \$2,389 (-5.2%)         15           The Lucida         \$2,370 (-1.3%)         2           Trump Tower         \$2,337 (19.4%)         5           Linden 78         \$2,268 (n/a)         1      <			
30 East 85th Street       \$2,736 (11.4%)       5         500 Park Tower       \$2,728 (n/a)       1         The Mayfair       \$2,678 (-10.5%)       3         56 Leonard Street       \$2,657 (n/a)       72         Sky Lofts at 145 Hudson       \$2,623 (n/a)       1         Centurion       \$2,622 (-10.7%)       4         10 Madison Square West       \$2,616 (n/a)       89         Olympic Tower       \$2,591 (11.4%)       6         166 Perry Street       \$2,539 (n/a)       3         One Lincoln Square       \$2,465 (-8.9%)       6         Caledonia       \$2,463 (-5.8%)       13         Laureate       \$2,420 (n/a)       4         One Jackson Square       \$2,416 (n/a)       1         50 United Nations Plaza       \$2,389 (-5.2%)       15         The Lucida       \$2,370 (-1.3%)       2         Trump Tower       \$2,337 (1.3%)       2         Trump Tower       \$2,337 (19.4%)       5         Linden 78       \$2,268 (n/a)       1         Millennium Tower       \$2,256 (n/a)       1			
500 Park Tower       \$2,728 (n/a)       1         The Mayfair       \$2,678 (-10.5%)       3         56 Leonard Street       \$2,657 (n/a)       72         Sky Lofts at 145 Hudson       \$2,623 (n/a)       1         Centurion       \$2,622 (-10.7%)       4         10 Madison Square West       \$2,616 (n/a)       89         Olympic Tower       \$2,591 (11.4%)       6         166 Perry Street       \$2,539 (n/a)       3         One Lincoln Square       \$2,465 (-8.9%)       6         Caledonia       \$2,463 (-5.8%)       13         Laureate       \$2,420 (n/a)       4         One Jackson Square       \$2,416 (n/a)       1         50 United Nations Plaza       \$2,389 (-5.2%)       15         The Lucida       \$2,370 (-1.3%)       2         Trump Tower       \$2,345 (-12.7%)       9         The Grand Millennium       \$2,337 (19.4%)       5         Linden 78       \$2,268 (n/a)       1         Millennium Tower       \$2,256 (n/a)       1			
The Mayfair         \$2,678 (-10.5%)         3           56 Leonard Street         \$2,657 (n/a)         72           Sky Lofts at 145 Hudson         \$2,623 (n/a)         1           Centurion         \$2,622 (-10.7%)         4           10 Madison Square West         \$2,616 (n/a)         89           Olympic Tower         \$2,591 (11.4%)         6           166 Perry Street         \$2,539 (n/a)         3           One Lincoln Square         \$2,465 (-8.9%)         6           Caledonia         \$2,463 (-5.8%)         13           Laureate         \$2,420 (n/a)         4           One Jackson Square         \$2,416 (n/a)         1           50 United Nations Plaza         \$2,389 (-5.2%)         15           The Lucida         \$2,370 (-1.3%)         2           Trump Tower         \$2,345 (-12.7%)         9           The Grand Millennium         \$2,337 (19.4%)         5           Linden 78         \$2,268 (n/a)         1           250 West Street         \$2,266 (0.0%)         8           Millennium Tower         \$2,256 (n/a)         1			
56 Leonard Street         \$2,657 (n/a)         72           Sky Lofts at 145 Hudson         \$2,623 (n/a)         1           Centurion         \$2,622 (-10.7%)         4           10 Madison Square West         \$2,616 (n/a)         89           Olympic Tower         \$2,591 (11.4%)         6           166 Perry Street         \$2,539 (n/a)         3           One Lincoln Square         \$2,465 (-8.9%)         6           Caledonia         \$2,463 (-5.8%)         13           Laureate         \$2,420 (n/a)         4           One Jackson Square         \$2,416 (n/a)         1           50 United Nations Plaza         \$2,389 (-5.2%)         15           The Lucida         \$2,370 (-1.3%)         2           Trump Tower         \$2,345 (-12.7%)         9           The Grand Millennium         \$2,337 (19.4%)         5           Linden 78         \$2,268 (n/a)         1           250 West Street         \$2,266 (0.0%)         8           Millennium Tower         \$2,256 (n/a)         1			
Sky Lofts at 145 Hudson       \$2,623 (n/a)       1         Centurion       \$2,622 (-10.7%)       4         10 Madison Square West       \$2,616 (n/a)       89         Olympic Tower       \$2,591 (11.4%)       6         166 Perry Street       \$2,539 (n/a)       3         One Lincoln Square       \$2,465 (-8.9%)       6         Caledonia       \$2,463 (-5.8%)       13         Laureate       \$2,420 (n/a)       4         One Jackson Square       \$2,416 (n/a)       1         50 United Nations Plaza       \$2,389 (-5.2%)       15         The Lucida       \$2,370 (-1.3%)       2         Trump Tower       \$2,345 (-12.7%)       9         The Grand Millennium       \$2,337 (19.4%)       5         Linden 78       \$2,268 (n/a)       1         250 West Street       \$2,266 (0.0%)       8         Millennium Tower       \$2,256 (n/a)       1			
Centurion         \$2,622 (-10.7%)         4           10 Madison Square West         \$2,616 (n/a)         89           Olympic Tower         \$2,591 (11.4%)         6           166 Perry Street         \$2,599 (n/a)         3           One Lincoln Square         \$2,465 (-8.9%)         6           Caledonia         \$2,463 (-5.8%)         13           Laureate         \$2,420 (n/a)         4           One Jackson Square         \$2,416 (n/a)         1           50 United Nations Plaza         \$2,389 (-5.2%)         15           The Lucida         \$2,370 (-1.3%)         2           Trump Tower         \$2,345 (-12.7%)         9           The Grand Millennium         \$2,337 (19.4%)         5           Linden 78         \$2,268 (n/a)         1           250 West Street         \$2,266 (0.0%)         8           Millennium Tower         \$2,256 (n/a)         1		,	
10 Madison Square West         \$2,616 (n/a)         89           Olympic Tower         \$2,591 (11.4%)         6           166 Perry Street         \$2,539 (n/a)         3           One Lincoln Square         \$2,465 (-8.9%)         6           Caledonia         \$2,463 (-5.8%)         13           Laureate         \$2,420 (n/a)         4           One Jackson Square         \$2,416 (n/a)         1           50 United Nations Plaza         \$2,389 (-5.2%)         15           The Lucida         \$2,370 (-1.3%)         2           Trump Tower         \$2,345 (-12.7%)         9           The Grand Millennium         \$2,237 (19.4%)         5           Linden 78         \$2,268 (n/a)         1           250 West Street         \$2,266 (0.0%)         8           Millennium Tower         \$2,256 (n/a)         1			
Olympic Tower         \$2,591 (11.4%)         6           166 Perry Street         \$2,539 (n/a)         3           One Lincoln Square         \$2,465 (-8.9%)         6           Caledonia         \$2,463 (-5.8%)         13           Laureate         \$2,420 (n/a)         4           One Jackson Square         \$2,416 (n/a)         1           50 United Nations Plaza         \$2,389 (-5.2%)         15           The Lucida         \$2,370 (-1.3%)         2           Trump Tower         \$2,345 (-12.7%)         9           The Grand Millennium         \$2,337 (19.4%)         5           Linden 78         \$2,268 (n/a)         1           250 West Street         \$2,266 (0.0%)         8           Millennium Tower         \$2,256 (n/a)         1			
166 Perry Street       \$2,539 (n/a)       3         One Lincoln Square       \$2,465 (-8.9%)       6         Caledonia       \$2,463 (-5.8%)       13         Laureate       \$2,420 (n/a)       4         One Jackson Square       \$2,416 (n/a)       1         50 United Nations Plaza       \$2,389 (-5.2%)       15         The Lucida       \$2,370 (-1.3%)       2         Trump Tower       \$2,345 (-12.7%)       9         The Grand Millennium       \$2,337 (19.4%)       5         Linden 78       \$2,268 (n/a)       1         250 West Street       \$2,266 (0.0%)       8         Millennium Tower       \$2,256 (n/a)       1			
One Lincoln Square       \$2,465 (-8.9%)       6         Caledonia       \$2,463 (-5.8%)       13         Laureate       \$2,420 (n/a)       4         One Jackson Square       \$2,416 (n/a)       1         50 United Nations Plaza       \$2,389 (-5.2%)       15         The Lucida       \$2,370 (-1.3%)       2         Trump Tower       \$2,345 (-12.7%)       9         The Grand Millennium       \$2,337 (19.4%)       5         Linden 78       \$2,268 (n/a)       1         250 West Street       \$2,266 (0.0%)       8         Millennium Tower       \$2,256 (n/a)       1			
Caledonia       \$2,463 (-5.8%)       13         Laureate       \$2,420 (n/a)       4         One Jackson Square       \$2,416 (n/a)       1         50 United Nations Plaza       \$2,389 (-5.2%)       15         The Lucida       \$2,370 (-1.3%)       2         Trump Tower       \$2,345 (-12.7%)       9         The Grand Millennium       \$2,337 (19.4%)       5         Linden 78       \$2,268 (n/a)       1         250 West Street       \$2,266 (0.0%)       8         Millennium Tower       \$2,256 (n/a)       1			3
Laureate       \$2,420 (n/a)       4         One Jackson Square       \$2,416 (n/a)       1         50 United Nations Plaza       \$2,389 (-5.2%)       15         The Lucida       \$2,370 (-1.3%)       2         Trump Tower       \$2,345 (-12.7%)       9         The Grand Millennium       \$2,337 (19.4%)       5         Linden 78       \$2,268 (n/a)       1         250 West Street       \$2,266 (0.0%)       8         Millennium Tower       \$2,256 (n/a)       1			
One Jackson Square       \$2,416 (n/a)       1         50 United Nations Plaza       \$2,389 (-5.2%)       15         The Lucida       \$2,370 (-1.3%)       2         Trump Tower       \$2,345 (-12.7%)       9         The Grand Millennium       \$2,337 (19.4%)       5         Linden 78       \$2,268 (n/a)       1         250 West Street       \$2,266 (0.0%)       8         Millennium Tower       \$2,256 (n/a)       1			13
50 United Nations Plaza       \$2,389 (-5.2%)       15         The Lucida       \$2,370 (-1.3%)       2         Trump Tower       \$2,345 (-12.7%)       9         The Grand Millennium       \$2,337 (19.4%)       5         Linden 78       \$2,268 (n/a)       1         250 West Street       \$2,266 (0.0%)       8         Millennium Tower       \$2,256 (n/a)       1			4
The Lucida       \$2,370 (-1.3%)       2         Trump Tower       \$2,345 (-12.7%)       9         The Grand Millennium       \$2,337 (19.4%)       5         Linden 78       \$2,268 (n/a)       1         250 West Street       \$2,266 (0.0%)       8         Millennium Tower       \$2,256 (n/a)       1			
Trump Tower         \$2,345 (-12.7%)         9           The Grand Millennium         \$2,337 (19.4%)         5           Linden 78         \$2,268 (n/a)         1           250 West Street         \$2,266 (0.0%)         8           Millennium Tower         \$2,256 (n/a)         1			
The Grand Millennium     \$2,337 (19.4%)     5       Linden 78     \$2,268 (n/a)     1       250 West Street     \$2,266 (0.0%)     8       Millennium Tower     \$2,256 (n/a)     1			
Linden 78     \$2,268 (n/a)     1       250 West Street     \$2,266 (0.0%)     8       Millennium Tower     \$2,256 (n/a)     1		,	
250 West Street       \$2,266 (0.0%)       8         Millennium Tower       \$2,256 (n/a)       1			
Millennium Tower         \$2,256 (n/a)         1			
	1 Morton Square	\$2,256 (n/a) \$2,246 (4.3%)	

BUILDING	12-MONTH PRICE/FT AVG	SALES / PAST 12 MONTHS
3 Lincoln Center	\$2,213 (12.0%)	18
One Kenmare Square	\$2,205 (-7.4%)	6
400 Fifth Avenue	\$2,203 (-10.3%)	15
Place 57	\$2,197 (12.9%)	3
The Harrison	\$2,186 (3.5%)	
200 East 79th Street	\$2,185 (n/a)	
The Olcott	\$2,163 (-1.4%)	6
The Aldyn	\$2,155 (1.4%)	8
Bristol Plaza	\$2,110 (-6.2%)	2
The Laurel	\$2,105 (3.7%)	6
The Century	\$2,103 (-11.6%)	
The Siena	\$2,103 (-11.0%)	3
W New York Downtown		12
240 Park Avenue South	\$2,087 (5.3%) \$2,072 (n/a)	1
The Loft		
	\$2,041 (n/a)	
101 Warren Street	\$2,003 (-10.5%)	6 4
45 Park Avenue	\$1,997 (5.6%)	
Central Park Place	\$1,997 (23.5%)	3
The Empire	\$1,995 (19.3%)	3
The Apthorp	\$1,985 (21.8%)	
SoHo Mews	\$1,972 (-9.6%)	3
Museum Tower	\$1,960 (17.9%)	
Sheffield 57	\$1,952 (3.2%)	33
One Riverside Park	\$1,927 (21.2%)	128
170 East End Avenue	\$1,920 (n/a)	
456 West 19th Street	\$1,914 (n/a)	
The Galleria	\$1,904 (19.9%)	
Manhattan House	\$1,904 (-11.7%)	41
The Park Belvedere	\$1,903 (3.1%)	5
The Park 900	\$1,883 (-30.9%)	2
Trump World Tower	\$1,865 (8.9%)	14
141 Fifth Avenue	\$1,857 (n/a)	3
The Heritage at Trump Place	\$1,804 (2.1%)	
The Centria	\$1,781 (2.5%)	17
Park Avenue Place	\$1,778 (n/a)	
The Greenwich Street Project	\$1,775 (n/a)	2
One York Street	\$1,768 (-26.4%)	2
Metropolitan Tower	\$1,740 (-12.1%)	9
The Rushmore	\$1,719 (-2.2%)	12
The Visionaire	\$1,670 (10.8%)	18
The Park Laurel	\$1,643 (n/a)	
100 Eleventh Avenue	\$1,635 (-22.5%)	4
The Ritz-Carlton	\$1,621 (-5.0%)	8
Trump Palace	\$1,479 (-4.3%)	6
200 Eleventh Avenue	n/a	0
520 West Chelsea	n/a	0
535 West End Avenue	n/a	0
Apple Bank Building	n/a	0
HL23	n/a	0
The Porter House	n/a	0

Percentage changes based on the current 12-month period, ending September 30, 2016, vs. previous 12-month period; must have at least 2 transactions in both periods.

## Summary

During the six-month period starting April 1, 2016 and ending September 30, 2016, the average price per square foot was \$2,824, which represents a year-over-year price increase of 20%. In fact, the Q3 price-per-foot average, \$2,897, represented an all-time quarterly high for the index. The median price per square foot was \$2,562, which was an 18% increase from a year ago. Prices rose in part because of the dozens of closings recorded in the very expensive new development 432 Park Avenue, as well as continued high prices in properties such as 15 Central Park West and the Time Warner Center.

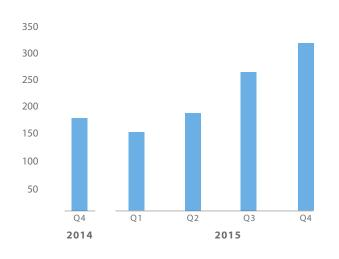
The number of transactions also grew. There were 541 apartment sales in buildings that are part of The CityRealty 100, a 16% increase from the 468 sold in the same period a year ago. The rise in transaction volume was largely attributable to the number of sales in several new developments, including The Greenwich Lane, One Riverside Park, and 10 Madison Square West.

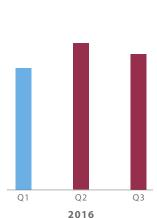
## Average and Median Price Per Square Foot



\$2,824 AVG PRICE / FT<sup>2</sup> \$2,562 MEDIAN PRICE / FT<sup>2</sup> SIX MONTHS ENDING SEPTEMBER 30, 2016

## **Transaction Volume**



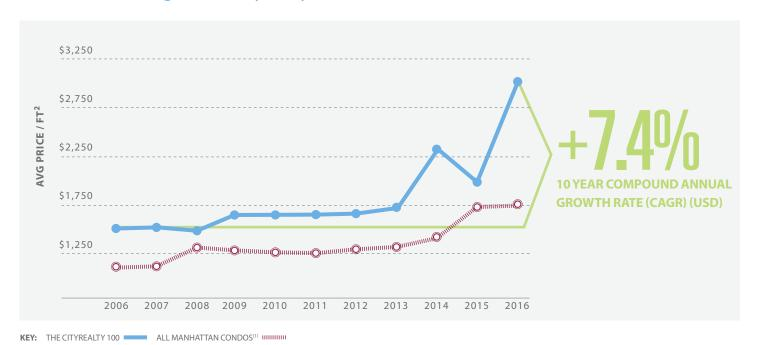




## Historical Investment Comparison

Over the past ten years, the average price per square foot of properties in The CityRealty 100 has increased at a Compound Annual Growth Rate (CAGR) of 7.4% per year (non-inflation adjusted). This is well above both the ten-year CAGR for the S&P 500 (5%) and oil (-3.4%). Gold (8.2%) has experienced slightly higher price growth than the buildings covered in The CityRealty 100.

## Ten Year Price Change of The CityRealty 100



## Other Markets and Measures of Wealth



 $Data from \ October \ 1, 2006 through \ September \ 30, 2016. *Based \ on \ top \ 100 \ billionaires \ in \ the \ world \ included \ in \ Forbes' \ annual \ ranking \ from \ 2006-2016.$ 

# New York's Most Expensive Condos

Q2 2016 - Q3 2016



15 Central Park West

(BASED ON THE 12-MONTH PERIOD ENDING SEPTEMBER 30, 2016)



2012 2013 2014 2015 2016 2006 2007 2008 2009 2010 2011



432 Park Avenue



KEY: AVG PRICE

One57 157 West 57th Street



The Plaza 1 Central Park South



+4.0% (CAGR)

Time Warner Center 25 Columbus Circle

AVG PRICE PER FT<sup>2</sup>

(CAGR)

AVG PRICE PER FT<sup>2</sup>

-2.6% (CAGR)

AVG PRICE PER FT<sup>2</sup>





Data from October 1, 2006 to September 30, 2016; for inclusion properties must have 3 or more transactions in the final time period.

# Top Ten-Year Gainers

## **BASED ON CAGR**



## One Lincoln Square

150 Columbus Avenue





Sheffield 57 322 West 57th Street



The Galleria 117 East 57th Street



Olympic Tower 641 Fifth Avenue



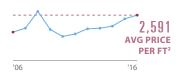
The Olcott 27 West 72nd Street

(CAGR)



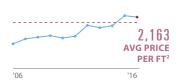
(CAGR)





(CAGR)

(CAGR)



 $Data from \ October \ 1, 2006 \ to \ September \ 30, 2016; for inclusion \ properties \ must \ have \ 3 \ or \ more \ transactions \ in \ the \ final \ time \ period.$ 

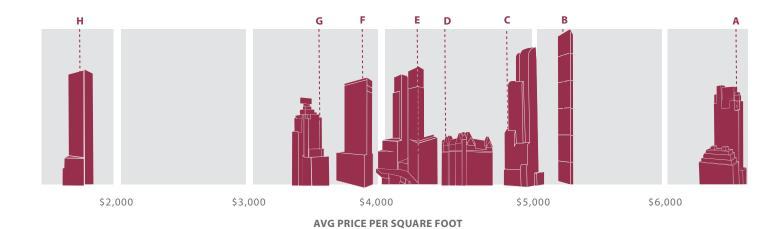
# Midtown West/CPW Highlights



Q2 2016 - Q3 2016 SALES

- 15 Central Park West (\$6,735/ft²)
- 432 Park Avenue (\$5,102/ft2)
- One57 (\$4,807/ft<sup>2</sup>)

- D The Plaza (\$4,332/ft²)
- Time Warner Center (\$4,289/ft²)
- The Baccarat (\$3,948/ft<sup>2</sup>)
- G Essex House (\$3,682/ft<sup>2</sup>)
- Metropolitan Tower (\$1,740/ft²)



Average price/ft<sup>2</sup> calculated using closings from the 12-month period ending September 30, 2016.

# Upper East Side Highlights



Q2 2016 - Q3 2016 SALES

- 530 Park Avenue (\$3,660/ft<sup>2</sup>)
- 737 Park Avenue (\$2,956/ft<sup>2</sup>)
- Trump Park Avenue (\$2,794/ft²)
- The Mayfair (\$2,678/ft²)

- Manhattan House (\$1,904/ft²)
- Trump Palace (\$1,479/ft<sup>2</sup>)

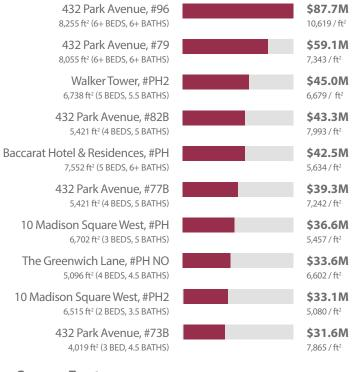


**AVG PRICE PER SQUARE FOOT** 

 $\label{eq:continuous} Average\ price/ft^2\ calculated\ using\ closings\ from\ the\ 12-month\ period\ ending\ September\ 30, 2016.$ 

## Most Expensive Sales

## **By Sale Price**





5 BEDS, 5.5 BATHS APPROX 6,738 ft2 | \$6,679 / ft2



3 BEDS, 4.5 BATHS APPROX 4,019 ft<sup>2</sup> | \$7,865 / ft<sup>2</sup>



## **By Price per Square Foot**

1

iai e i oot	
432 Park Avenue, #96 8,255 ft² (6+ BEDS, 6+ BATHS)	<b>\$10,619 / FT²</b> \$87.7M
5 Central Park West, #38A 2,846 ft <sup>2</sup> (3 BEDS, 3.5 BATHS)	<b>\$9,838 / FT²</b> \$28M
432 Park Avenue, #84A 2,633 ft <sup>2</sup> (3 BEDS, 3 BATHS)	<b>\$8,124 / FT²</b> \$21.4M
432 Park Avenue, #81A 2,633 ft <sup>2</sup> (3 BEDS, 3 BATHS)	<b>\$8,035 / FT²</b> \$21.1M
432 Park Avenue, #82B 5,421 ft <sup>2</sup> (4 BEDS, 5 BATHS)	<b>\$7,993 / FT²</b> \$43.3M
432 Park Avenue, #73B 4,019 ft <sup>2</sup> (3 BEDS, 4.5 BATHS)	<b>\$7,865 / FT²</b> \$31.6M
432 Park Avenue, #72A 4,019 ft <sup>2</sup> (3 BEDS, 4.5 BATHS)	<b>\$7,485 / FT²</b> \$30.1M
432 Park Avenue, #77A 2,633 ft <sup>2</sup> (3 BEDS, 3 BATHS)	<b>\$7,455 / FT²</b> \$19.6M
432 Park Avenue, #79 8,055 ft <sup>2</sup> (6+ BEDS, 6+ BATHS)	<b>\$7,343 / FT²</b> \$59.1M
432 Park Avenue, #77B 5,421 ft <sup>2</sup> (4 BEDS, 5 BATHS)	<b>\$7,242 / FT²</b> \$39.3M

The sales above are ranked based on prices for closings from the 6-month period ending September 30, 2016.



View more sales from the CityRealty 100 at www.cityrealty.com

# CityRealty Indices Overview

CityRealty's broad portfolio of indices track condominium prices by categories that include architects, building type, neighborhoods, and building age.

### The CityRealty 100

www.cityrealty.com/nyc/building-indices/the-cityrealty-100/1

#### **Architects**

Starchitect Condos

www.cityrealty.com/nyc/building-indices/starchitect-condos/112

Costas Kondylis

www.cityrealty.com/nyc/building-indices/costas-kondylis/113

## **Building Types**

High-Rise Condos

www.cityrealty.com/nyc/building-indices/high-rise-condos/110

**Boutique Condos** 

www.cityrealty.com/nyc/building-indices/boutique-condos/8

Condo Conversions

www.cityrealty.com/nyc/building-indices/condo-conversions/116

Large Condos

www.cityrealty.com/nyc/building-indices/large-condos/115

## Neighborhoods, Regions and Micro-Neighborhoods

**Brooklyn Condos** 

www.cityrealty.com/nyc/building-indices/brooklyn-condos/4

Downtown Condos

www.cityrealty.com/nyc/building-indices/downtown-condos/3

Midtown Condos

www.cityrealty.com/nyc/building-indices/midtown-condos/29

**NoMad Condos** 

www.cityrealty.com/nyc/building-indices/nomad-condos/70

Central Park Condos

www.cityrealty.com/nyc/building-indices/central-park-condos/91

**High Line Condos** 

www.cityrealty.com/nyc/building-indices/high-line-condos/111

West Side Condos

www.cityrealty.com/nyc/building-indices/west-side-condos/5

East Side Condos

www.cityrealty.com/nyc/building-indices/east-side-condos/6

Second Avenue Subway

www.cityrealty.com/nyc/building-indices/second-avenue-subway/49

Brooklyn Bridge Park

www.cityrealty.com/nyc/building-indices/brooklyn-bridge-park/71

Fourth Avenue Corridor

www.cityrealty.com/nyc/building-indices/fourth-avenue-corridor/69

#### **Building Age**

1980s Condos

www.cityrealty.com/nyc/building-indices/1980s-condos/92

1990s Condos

www.cityrealty.com/nyc/building-indices/1990s-condos/93

2000s Condos

www.cityrealty.com/nyc/building-indices/2000s-condos/109

## **Developers**

**Extell Condos** 

www.cityrealty.com/nyc/building-indices/extell-condos/89

Trump's Towers

www.cityrealty.com/nyc/building-indices/trumps-towers/90

## Methodology

The CityRealty 100 is an index of the top 100 residential condominiums in Manhattan. CityRealty follows a strict set of criteria to determine which buildings are included in The CityRealty 100. All buildings must have a minimum average price/ft<sup>2</sup> of \$1,000 for recorded sales during the preceding 12 months. If the buildings have had no recorded transactions in the past 12 months, then the last transaction value is used. For newly constructed properties, a minimum of three months' closing history is required.

The building's prominence, popularity, and desirability among purchasers and brokers is also taken into consideration, as is CityRealty's rating for the building.

Please note that CityRealty does not rank buildings within the Index; rather, a default sort order is provided (which is price/ft<sup>2</sup> based on the each building's past 12 months sales history). Details for all listed apartments that comprise The CityRealty 100 are available at www.cityrealty.com/indices. Additional transaction details for The CityRealty 100 are available on the CityRealty website, as are other market indices that cover additional areas of Manhattan and Brooklyn.

Gabby Warshawer, CityRealty Director of Research and Communications, welcomes any questions and comments regarding the New York City real estate market. She can be reached at GWarshawer@cityrealty.com or by phone at 212-209-8809.



## Visit www.cityrealty.com for more sales information.

(1) Pricing information for "All Manhattan Condos" on page 4 does not include buildings north of 96th Street on the East Side, above 110th Street north of Central Park, and above 125th Street west of the Park.

All closed sales data has been provided by the New York City Department of Finance via the Automated City Register Information System (ACRIS). No warranty or representation is made as to the accuracy of any data provided by ACRIS or any other sources. All dimensions are approximate. For exact dimensions, you must hire your own architect or engineer and for no property included in this report shall the number of bedrooms listed be considered a legal conclusion.